

Leading the Transformation.

Media Conference Call 9M 2021 Volkswagen AG

28 October 2021

Disclaimer

The following presentations as well as remarks/comments and explanations in this context contain forward-looking statements on the business development of the Volkswagen Group. These statements are based on assumptions relating to the development of the economic, political and legal environment in individual countries, economic regions and markets, and in particular for the automotive industry, which we have made on the basis of the information available to us and which we consider to be realistic at the time of going to press. The estimates given entail a degree of risk, and actual developments may differ from those forecast.

Any changes in significant parameters relating to our key sales markets, or any significant shifts in exchange rates or commodities or the supply with parts relevant to the Volkswagen Group or deviations in the actual effects of the Covid-19 pandemic from the scenario presented will have a corresponding effect on the development of our business. In addition, there may be departures from our expected business development if the assessments of the factors influencing sustainable value enhancement and of risks and opportunities presented develop in a way other than we are currently expecting, or if additional risks and opportunities or other factors emerge that affect the development of our business.

We do not update forward-looking statements retrospectively. Such statements are valid on the date of publication and can be superseded.

This information does not constitute an offer to exchange or sell or an offer to exchange or buy any securities.

Media Conference Call 9M 2021





Herbert Diess

Chairman of the Board of Management Volkswagen AG



Arno Antlitz

Chief Financial Officer Volkswagen AG



Nicole Mommsen

Head of Global Group Communications Volkswagen AG

In a nutshell: strong recovery slowed by chip shortages



Highly challenging Q3

After very strong H1





BEV sales record

Doubled year-on-year

Chip shortages more visible

Low point passed in Q3





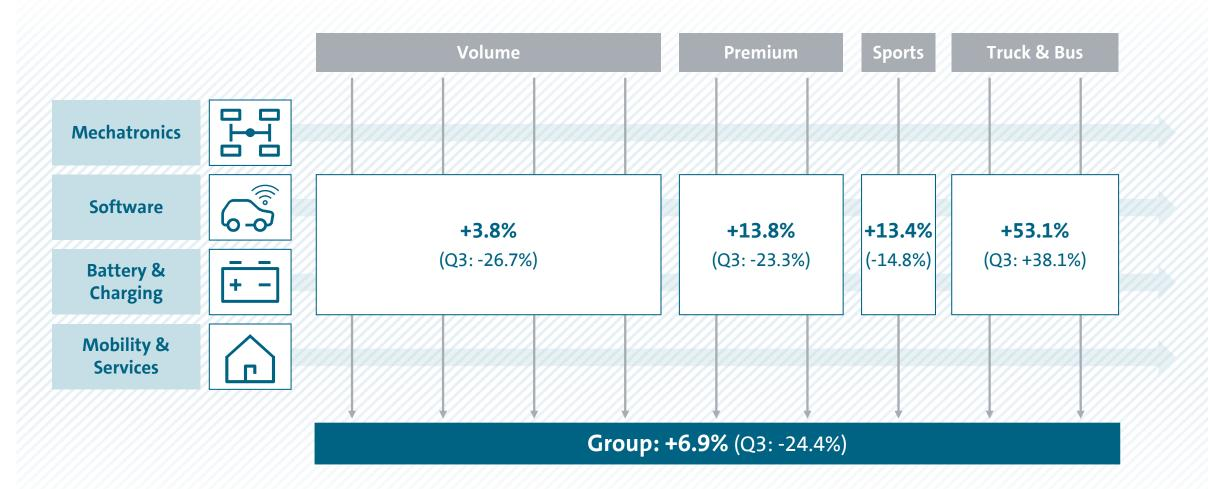
Guidance confirmed

6.0-7.5% margin in 2021



Passenger car brands hit by semiconductor shortages in Q3

Volkswagen Group¹ Deliveries to Customers, January to September 2021 vs. 2020







North America (incl. LCV)



South America (incl. LCV)



World¹



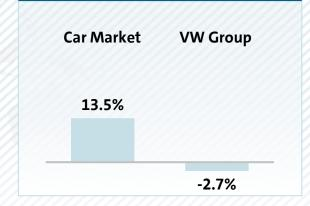
Western Europe



Central & Eastern Europe



Asia Pacific



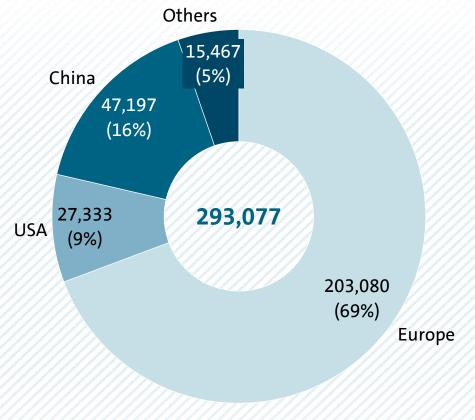
¹ Volkswagen Group Passenger Cars incl. LCV in North America & South America

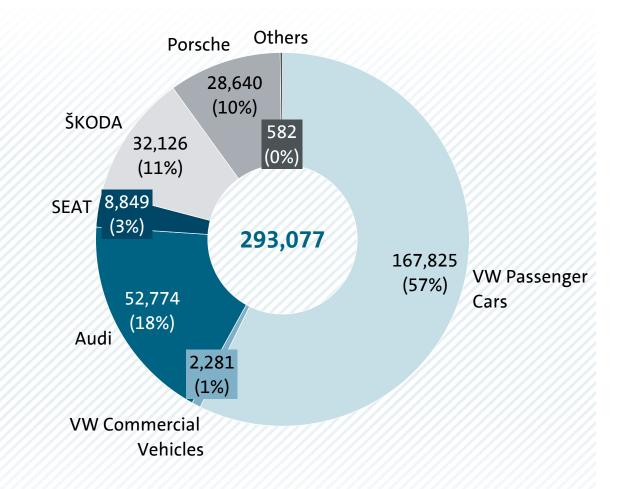


BEV ramp-up accelerates – deliveries doubled in Q3

Deliveries by regions and brands January to September 2021¹

[Thsd units]

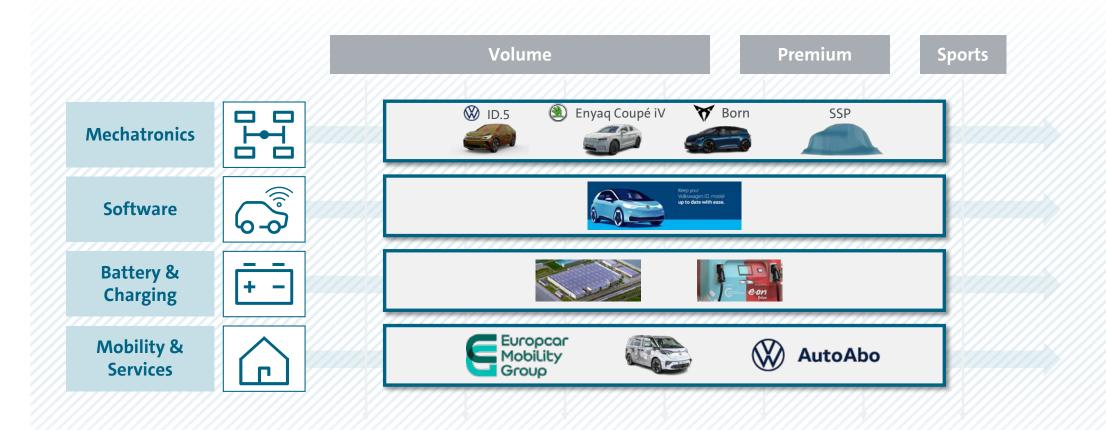




¹ Europe: EU 27+2+UK, China: Incl. HK

VOLKSWAGEN AKTIENGESELLSCHAFT

NEW AUTO - Volkswagen Group StrategyGroup lays foundation to tap into future profit pools



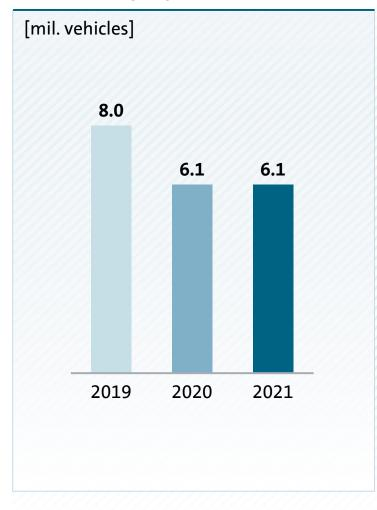
ID.5 – The car is a camouflaged near-production concept; Enyaq Coupe iV - The car is a camouflaged near-production concept; Born – power consumption in kWh/100 km (combined): 14.6 (NEDC), CO2-emissions in g/km: 0 (combined); efficiency class: A+++ ID. BUZZ AD – The car is not for sale yet



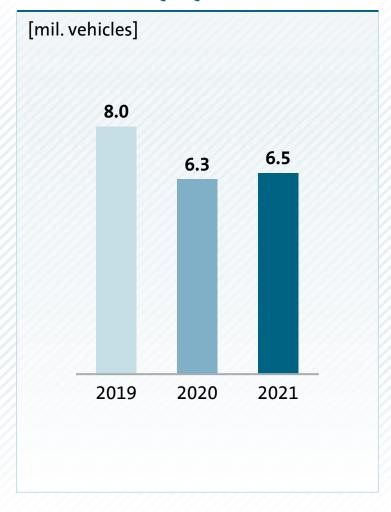
Financial Highlights – Volkswagen Group

January to September 2021 vs. 2020 vs. 2019

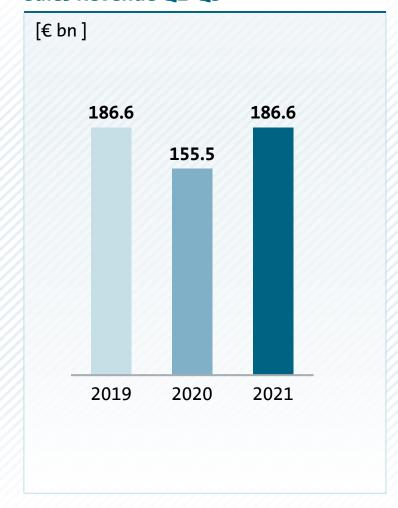
Production Q1-Q3



Vehicles Sales Q1-Q3



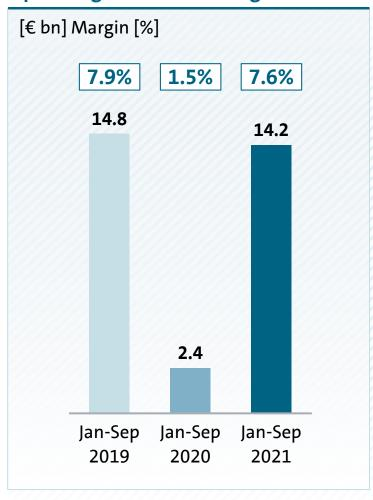
Sales Revenue Q1-Q3



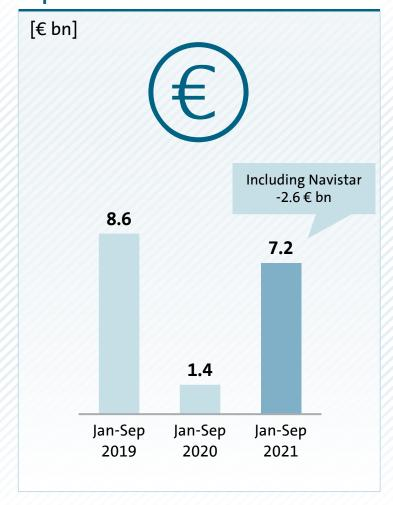
Strong Operating Result and Automotive Cash Flow developmentSafeguarding liquidity to finance future



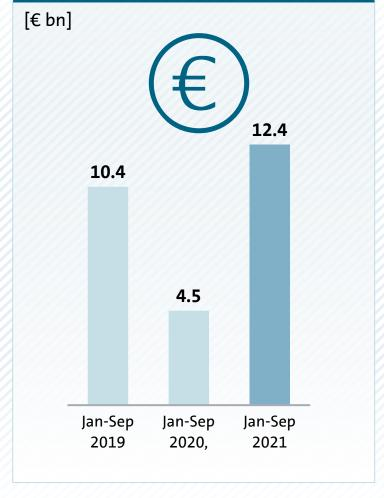
Operating Profit¹ and Margin



Reported Net Cash Flow

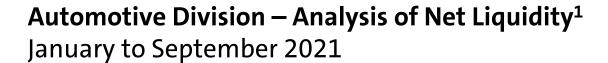


'Clean' Net Cash Flow²



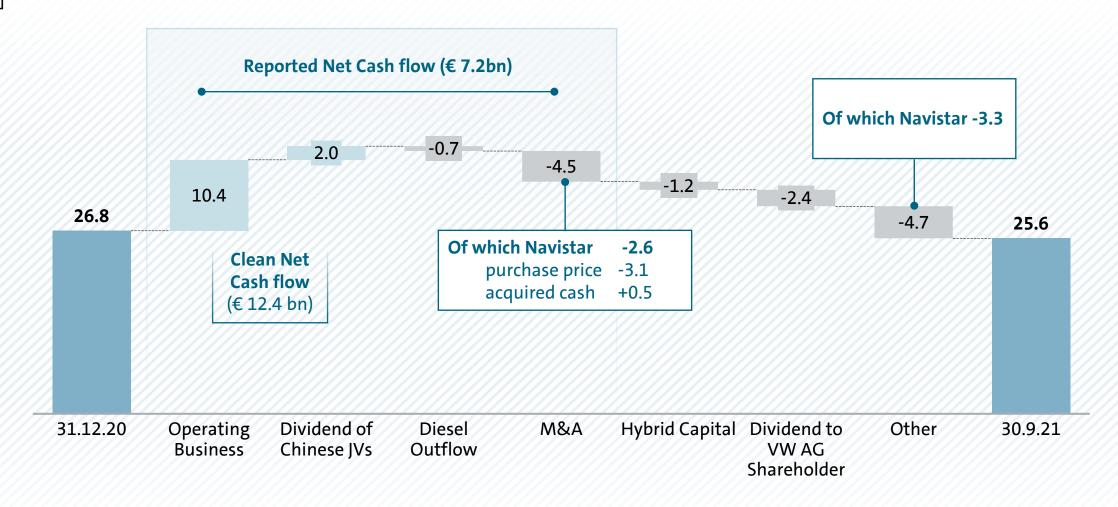
¹ before Special Items

² Reported net cash flow before M&A and Diesel





[€ bn]

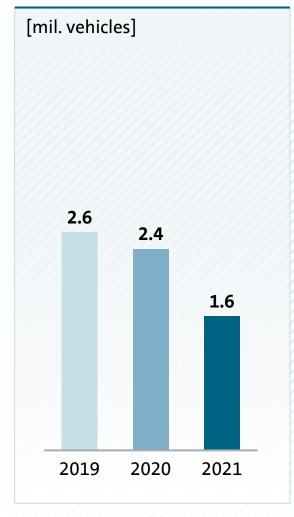


¹⁾ All figures shown are rounded, minor discrepancies may arise from addition of these amounts

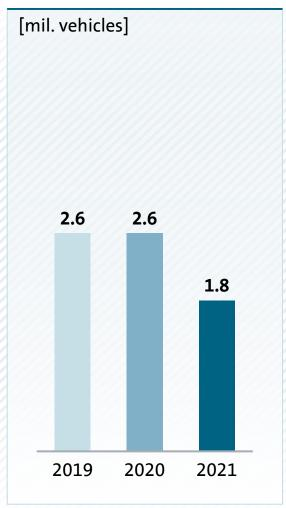
Q3 – Especially impacted by Semiconductor



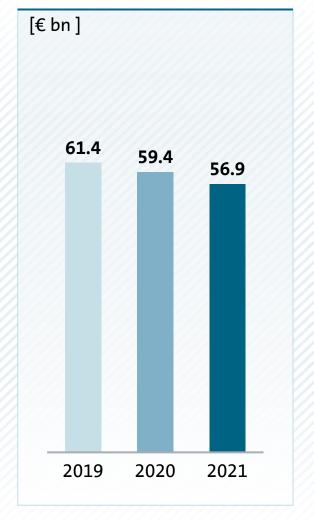
Production Q3



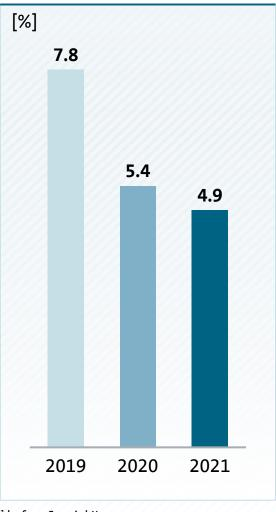
Vehicles Sales Q3



Sales Revenue Q3



Margins¹ Q3



¹ before Special Items

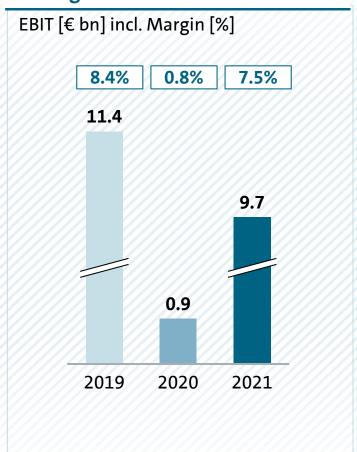
EBIT per Key Business Areas



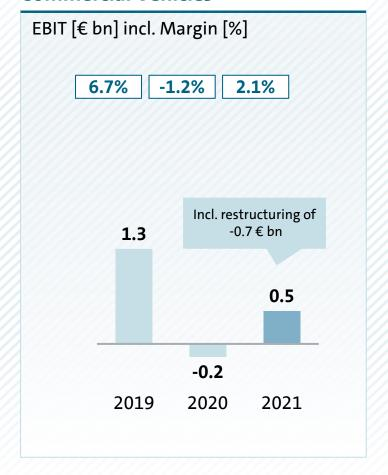
January to September 2021 vs. 2020 vs. 2019

Automotive Division

Passenger Cars¹

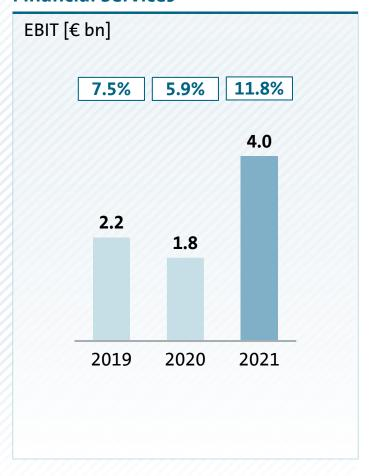


Commercial Vehicles



Financial Services Division

Financial Services

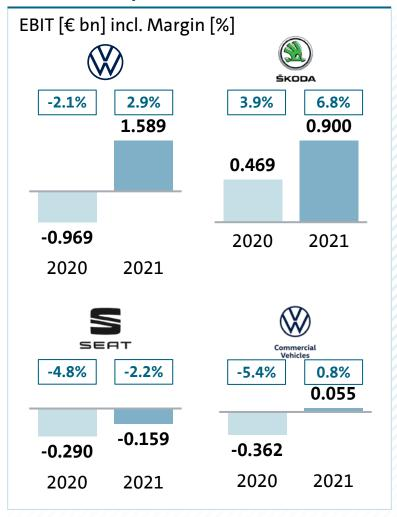


¹before Special Items

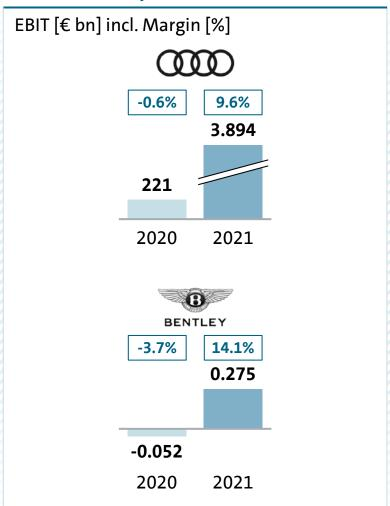


Volkswagen Passenger Cars – Brand Groups Performance January to September 2021 vs. 2020

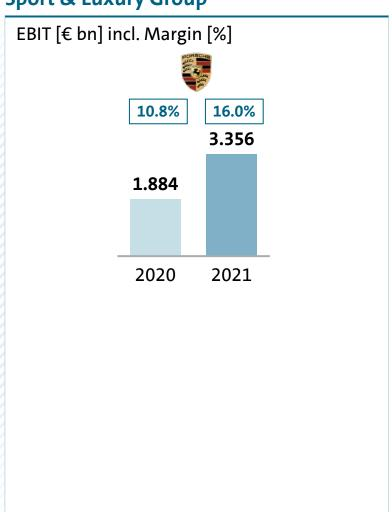
Volume Group



Premium Group



Sport & Luxury Group

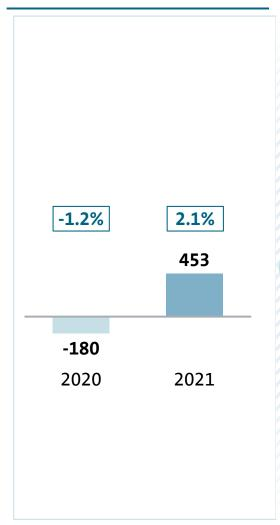


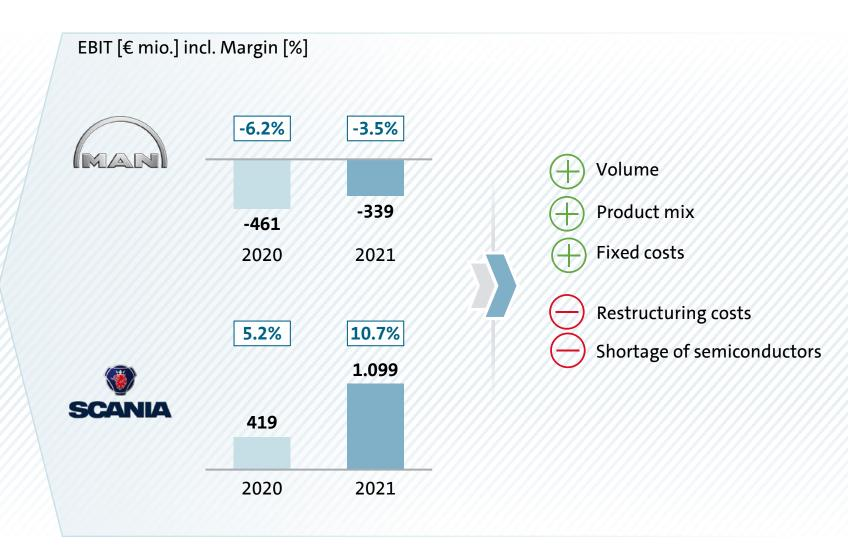


Commercial Vehicles EBIT

January to September 2021 vs. 2020

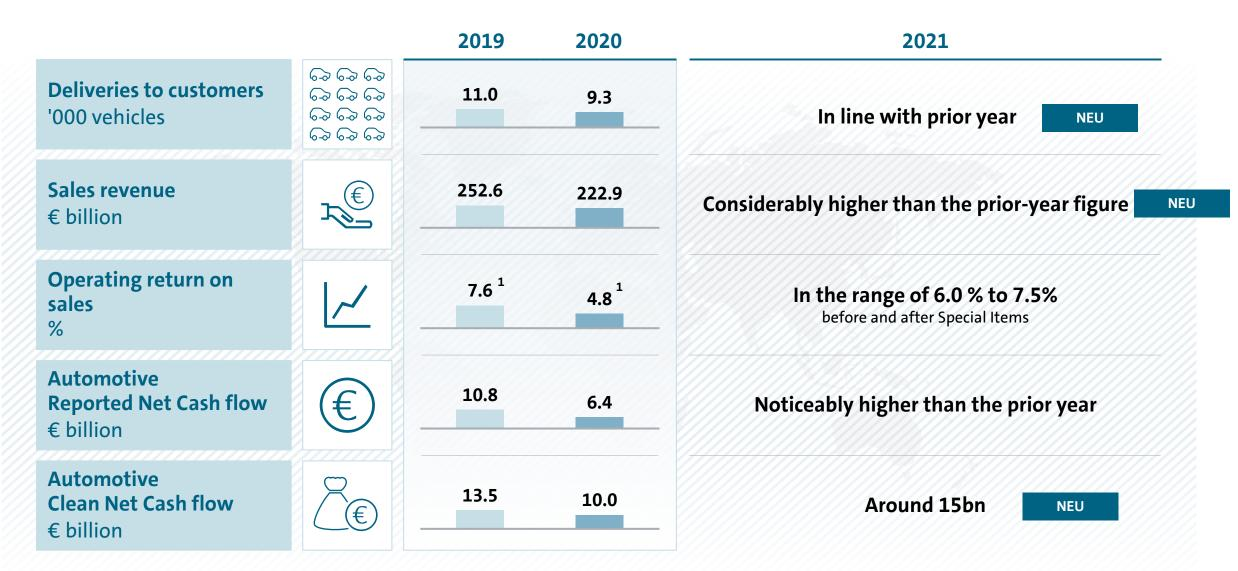
Commercial Vehicles/Trucks





Volkswagen Group – Outlook for 2021





¹ Before Special Items



BEV ramp-up pushing for scale effects

Share of total Deliveries to Customers

Worldwide Deliveries to Customers

