

Leading the Transformation.

Media Call Q1 Volkswagen AG

06 May 2021

Disclaimer


The following presentations as well as remarks/comments and explanations in this context contain forward-looking statements on the business development of the Volkswagen Group. These statements are based on assumptions relating to the development of the economic, political and legal environment in individual countries, economic regions and markets, and in particular for the automotive industry, which we have made on the basis of the information available to us and which we consider to be realistic at the time of going to press. The estimates given entail a degree of risk, and actual developments may differ from those forecast. Any changes in significant parameters relating to our key sales markets, or any significant shifts in exchange rates or commodities relevant to the Volkswagen Group or deviations in the actual effects of the Covid-19 pandemic from the scenario presented will have a corresponding effect on the development of our business. In addition, there may be departures from our expected business development if the assessments of the factors influencing value enhancement and of risks and opportunities presented develop in a way other than we are currently expecting, or if additional risks and opportunities or other factors emerge that affect the development of our business.

We do not update forward-looking statements retrospectively. Such statements are valid on the date of publication and can be superseded.

This information does not constitute an offer to exchange or sell or an offer to exchange or buy any securities.

Media Conference Call Q1 2021





Herbert Diess

Chairman of the Board of Management Volkswagen AG



Arno Antlitz

Chief Financial Officer Volkswagen AG



Nicole Mommsen

Head of Global Group Communications Volkswagen AG





Strong Q1 performance

in challenging environment



E-Mobility ramp-up

gains further momentum

Group builds foundation

for future profit pools

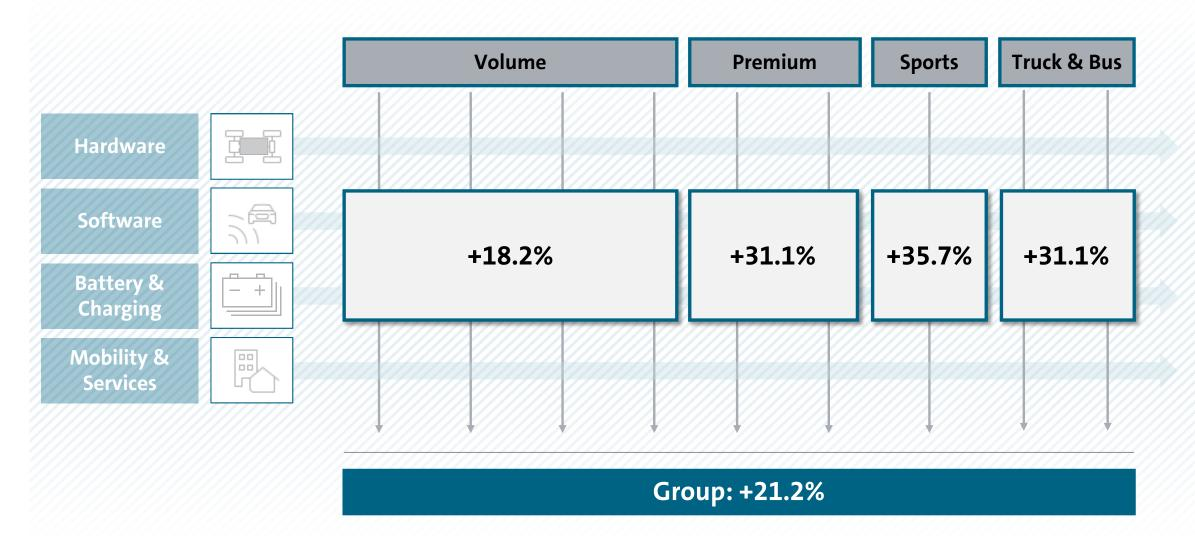


amid product momentum & cost cuts



All brand groups contribute to strong Q1 performance

(Volkswagen Group¹⁾ Deliveries to Customers, January to March 2021 vs. 2020)

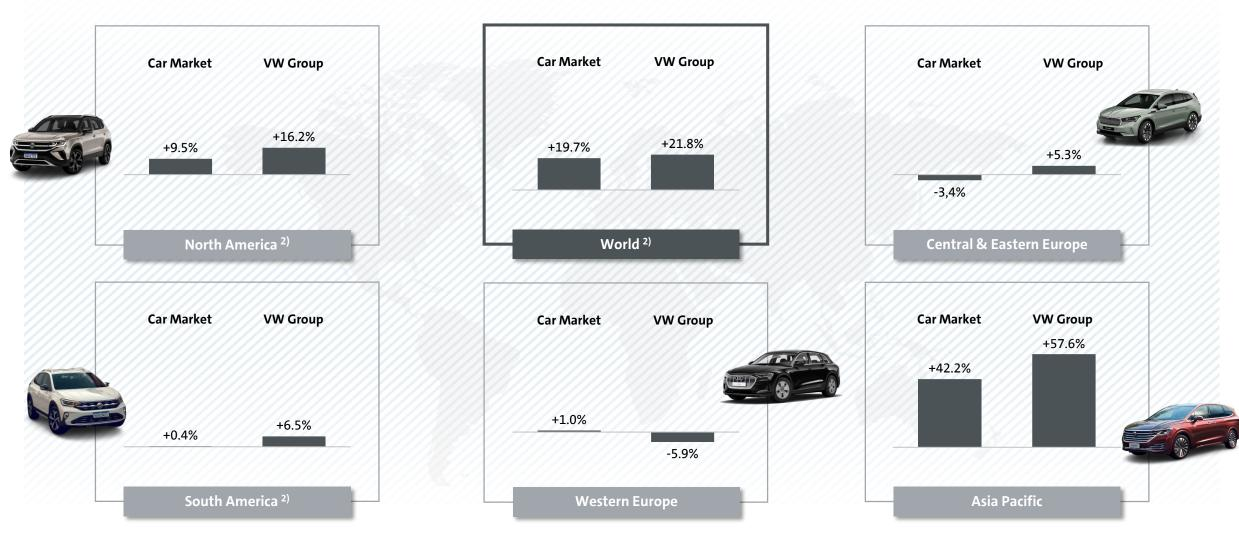


¹⁾ Excluding Ducati



Volkswagen Group gains market share in most major regions

Development World Car Market vs. Volkswagen Group Car Deliveries to Customers by Regions ¹⁾ (Growth y-o-y, January to March 2021 vs. 2020)

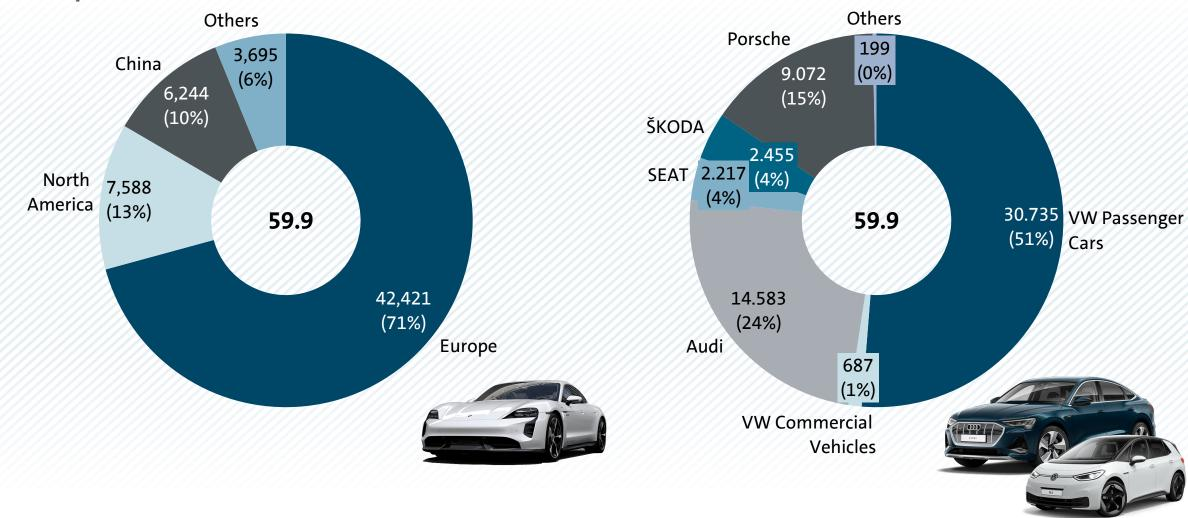


¹⁾ Volkswagen Group Passenger Cars excl. Volkswagen Commercial Vehicles 2) incl. LCV in North America & South America e-tron - power consumption in kWh/100 km (combined): 24.3-21.4 (NEDC); CO2-emissions in g/km: 0 (combined); efficiency class: A+; Enyaq iV - power consumption in kWh/100 km (combined): 16.0-14.4 (NEDC); CO2-emissions in g/km: 0 (combined); efficiency class: A+; Viloran, Nivus, Taos - not for sale in Europe





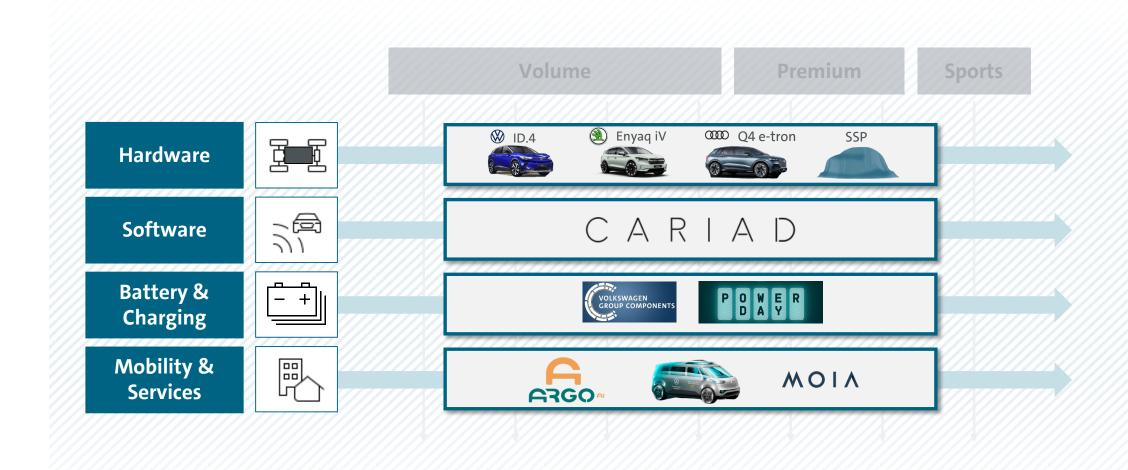




¹⁾ Europe: EU 27+2+UK, China: Incl. HK





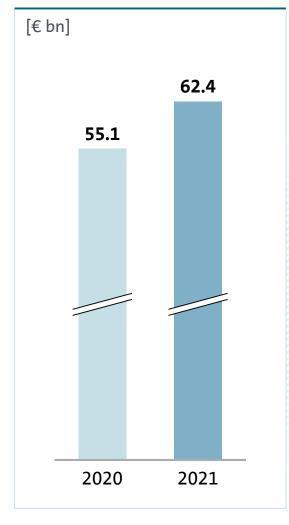


ID.4 - power consumption in kWh/100 km (combined): 16.9-15.5 (NEDC); CO2-emissions in g/km: 0 (combined); efficiency class: A+; Enyaq iV - power consumption in kWh/100 km (combined): 16.0-14.4 (NEDC); CO2-emissions in g/km: 0 (combined); efficiency class: A+; Q4 e-tron - power consumption in kWh/100 km (combined): 17.3-15.8 (NEDC), 19.0-17.0 (WLTP); CO2-emissions in g/km: 0 (combined): 17.3-15.8 (NEDC), 19.0-17.0 (WLTP); CO2-emissions in g/km: 0 (combined): 17.3-15.8 (NEDC), 19.0-17.0 (WLTP); CO2-emissions in g/km: 0 (combined): 17.3-15.8 (NEDC), 19.0-17.0 (WLTP); CO2-emissions in g/km: 0 (combined): 17.3-15.8 (NEDC); CO2-emissions in g/km: 0 (combined): 17.3-15.

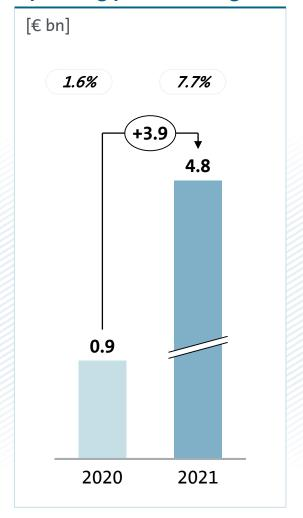


Financial Highlights – Volkswagen Group (January to March 2021 vs. 2020)

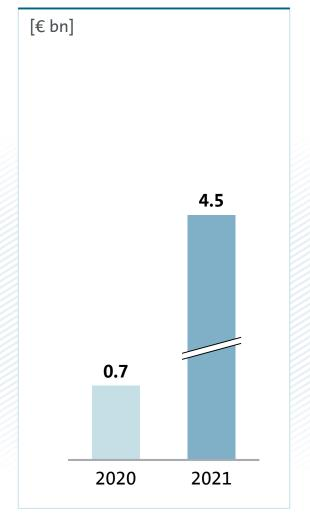
Sales revenue



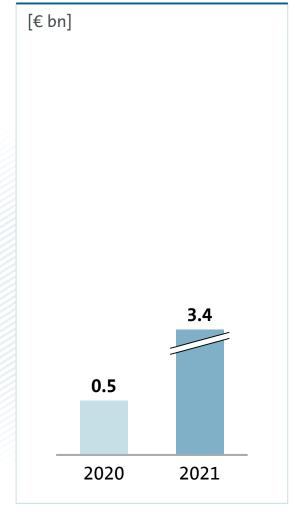
Operating profit & margin



Profit before tax



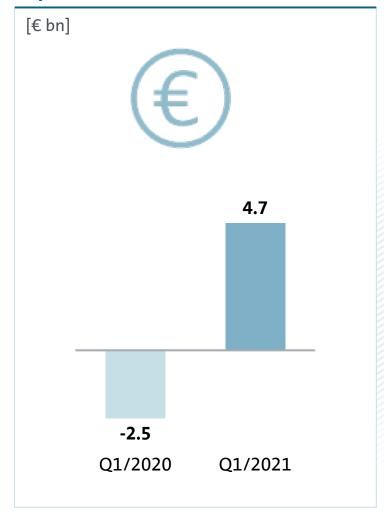
Profit after tax



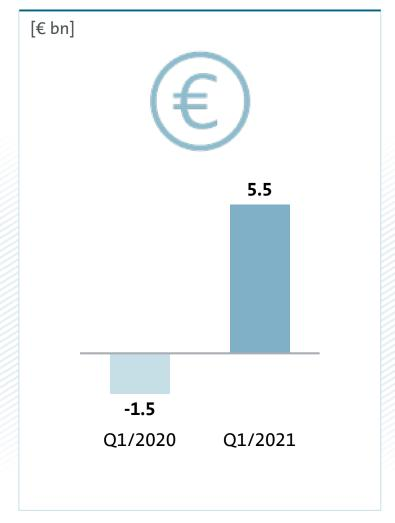


Strong Automotive Cash Flow development – Safeguarding liquidity to finance future – Automotive Division

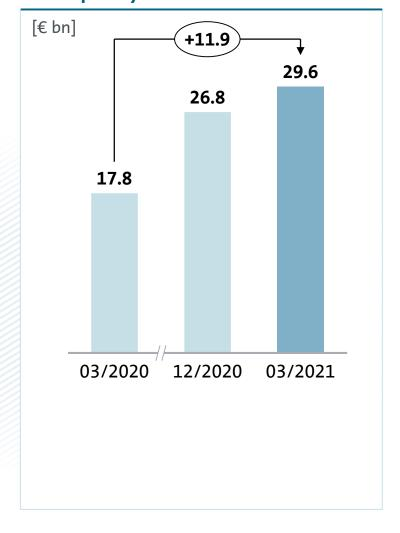
Reported Net Cash Flow



'Clean' Net Cash Flow 1)



Net Liquidity



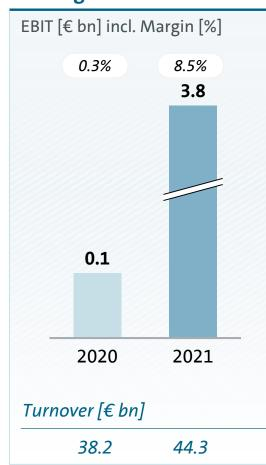


EBIT per Key Business Areas

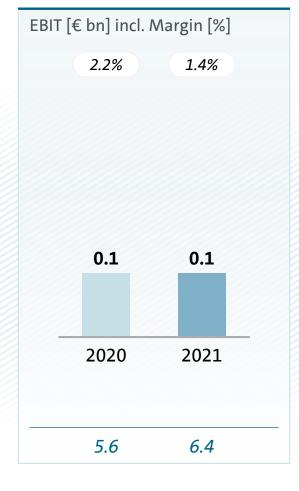
(January to March 2021 vs. 2020)

Automotive Division

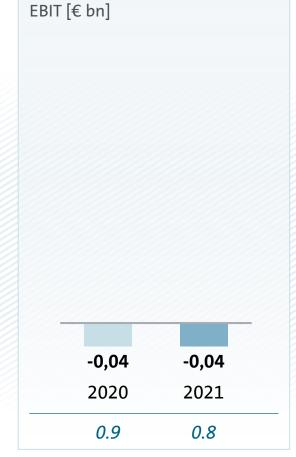
Passenger Cars



Commercial Vehicles

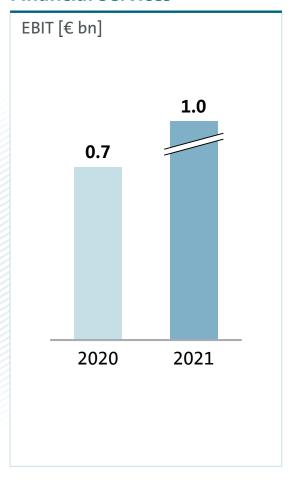


Power Engineering



Financial Services Division

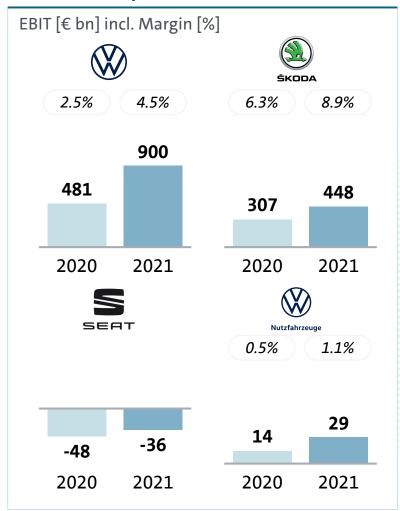
Financial Services



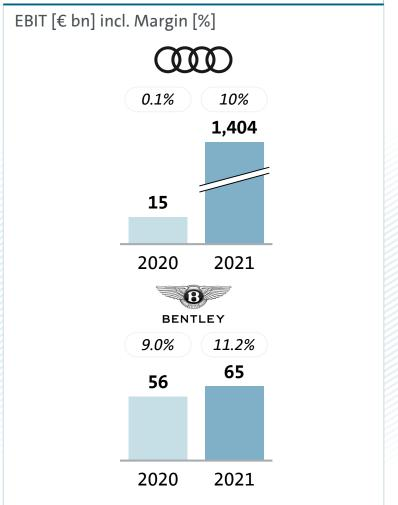


Volkswagen Passenger Cars – Brand Groups Performance (January to March 2021 vs. 2020)

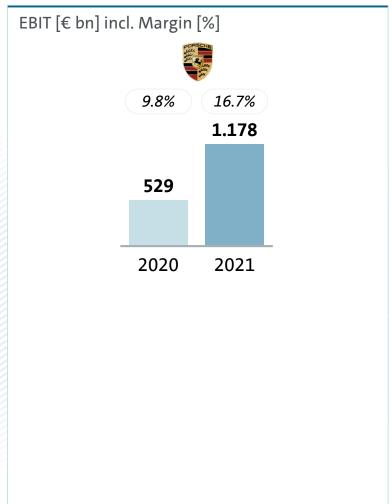
Volume Group



Premium Group



Sport & Luxury Group

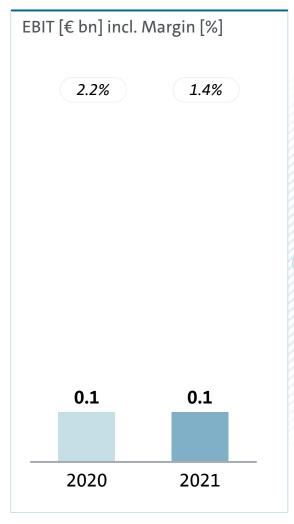


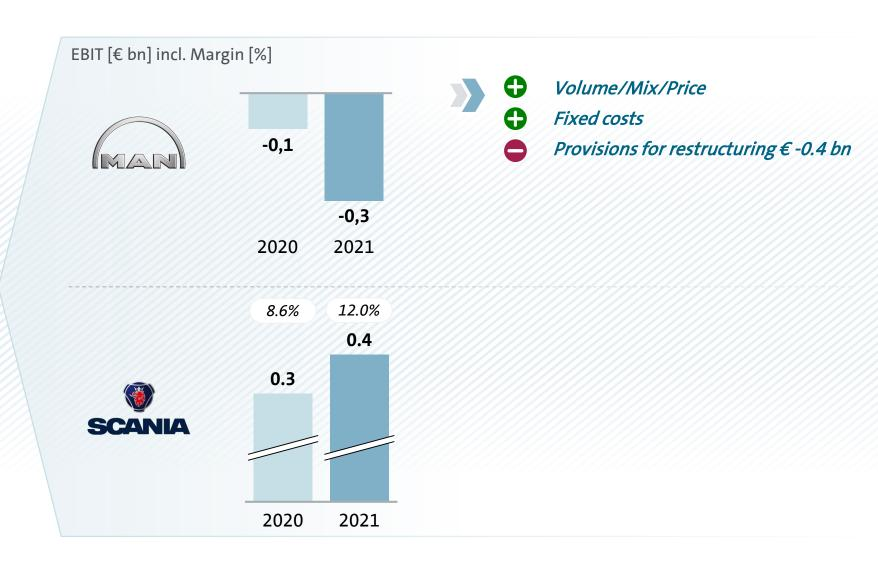


Commercial Vehicles EBIT

(January to March 2021 vs. 2020)

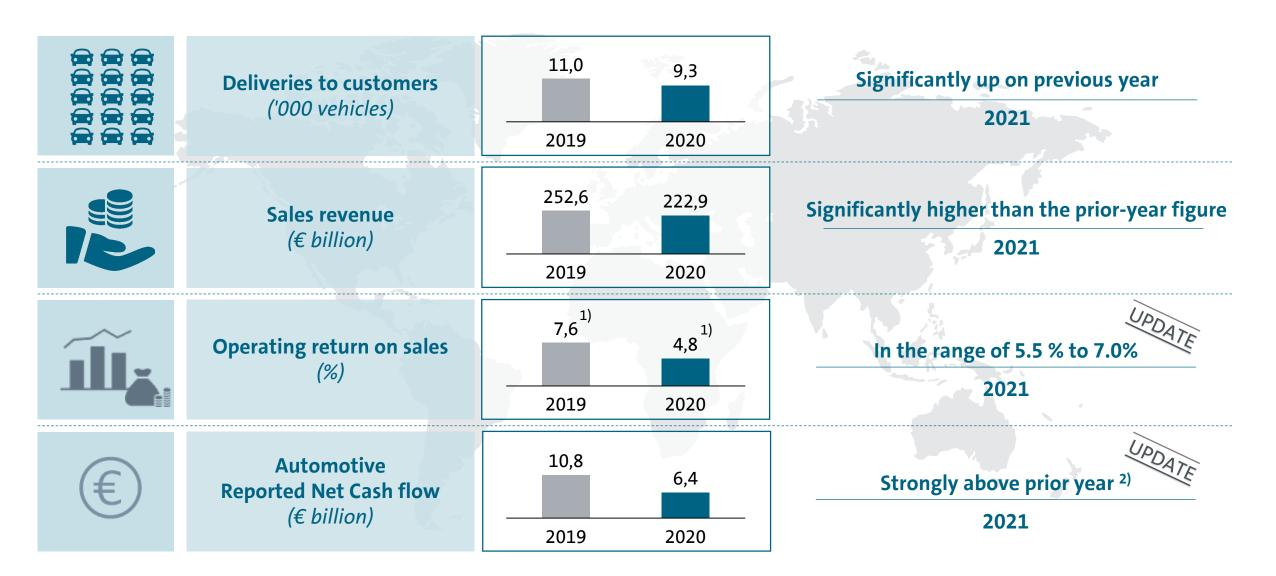
Commercial Vehicles/Trucks





Volkswagen Group – Outlook for 2021





1) Before Special Items. 2) Before Navistar.

Proof points of our Strategy



Strategic CFO Targets

Focused financial steering
of the transformation
(allocation of resources to future topics)

Safeguarding and strengthening our financial foundation

(... for continued investments in future technologies such as electrification, digital technology and autonomous driving)

CFO Focus Areas

Focus on **product transformation**

Digitalization: Advancing in software/autonomous driving/services

Capturing group-wide synergies

Groupwide cost & efficiency programs

Brand positioning/pricing



Acting based on integrity and values

Disciplined BEV ramp-up pushing for scale effects



CFO Focus Areas

Focus on **product transformation**

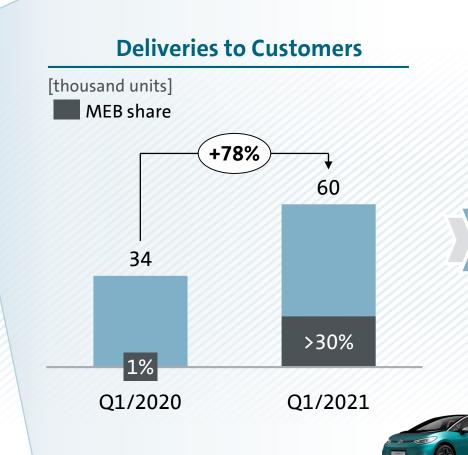
Digitalization

Capturing group-wide synergies

Groupwide cost & efficiency programs

Brand positioning/pricing

Acting based on integrity and values



- Scaling up MEB platform such as ID.4 worldwide (major launch March 2021)
- Sales almost doubled, very low tacticals
- Zwickau multi-brand plant as blue print started third shift in Q1 2021
- Over-the-air functionality for ID family; starting with regular updates this summer in Europe and in the US
- Synergy projects progressing, Audi launched Q4 e-tron based on MEB

Business model: Software is a key differentiator for the future, 100% commitment to become Software-Enabled-Car-Company – scale is key



CFO Focus Areas

Focus on **product transformation**

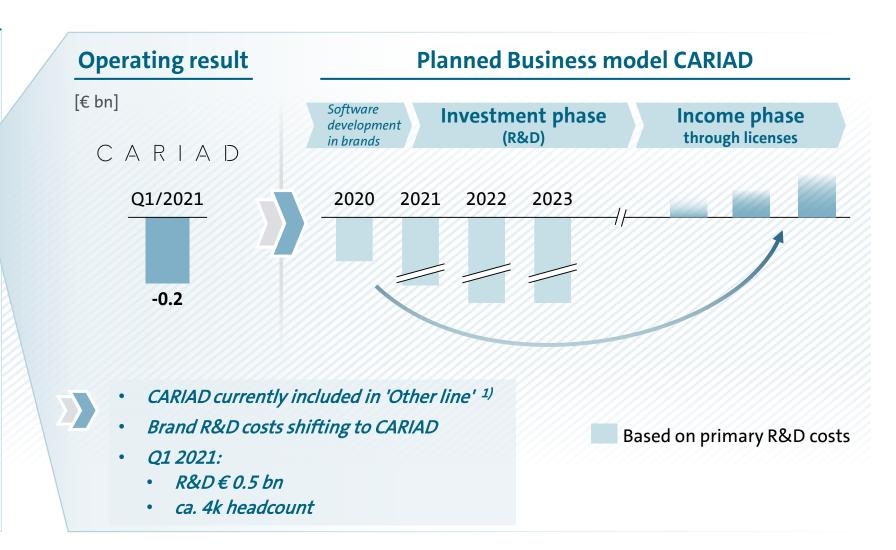
Digitalization

Capturing group-wide synergies

Groupwide cost & efficiency programs

Brand positioning/pricing

Acting based on integrity and values

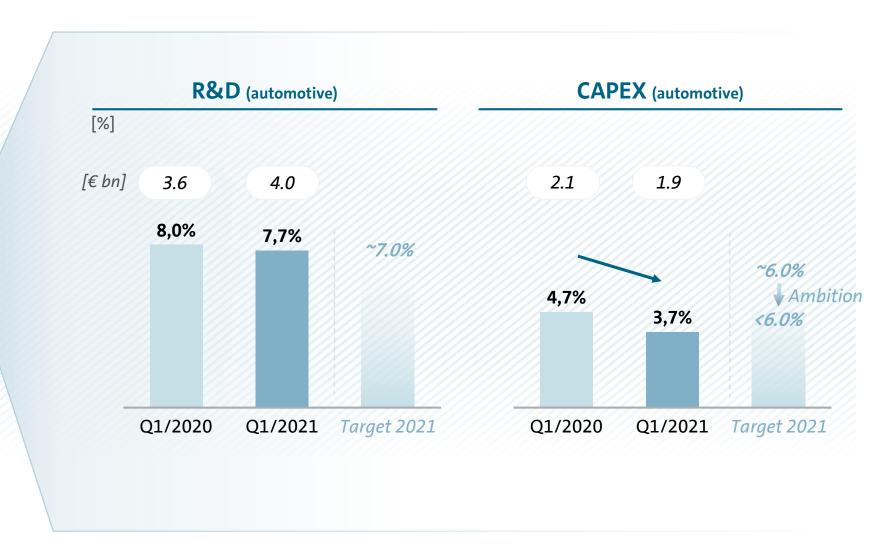




R&D/CAPEX – Significant upfront investment in R&D necessary for transformation; Compensation on CAPEX through group wide synergies

CFO Focus Areas

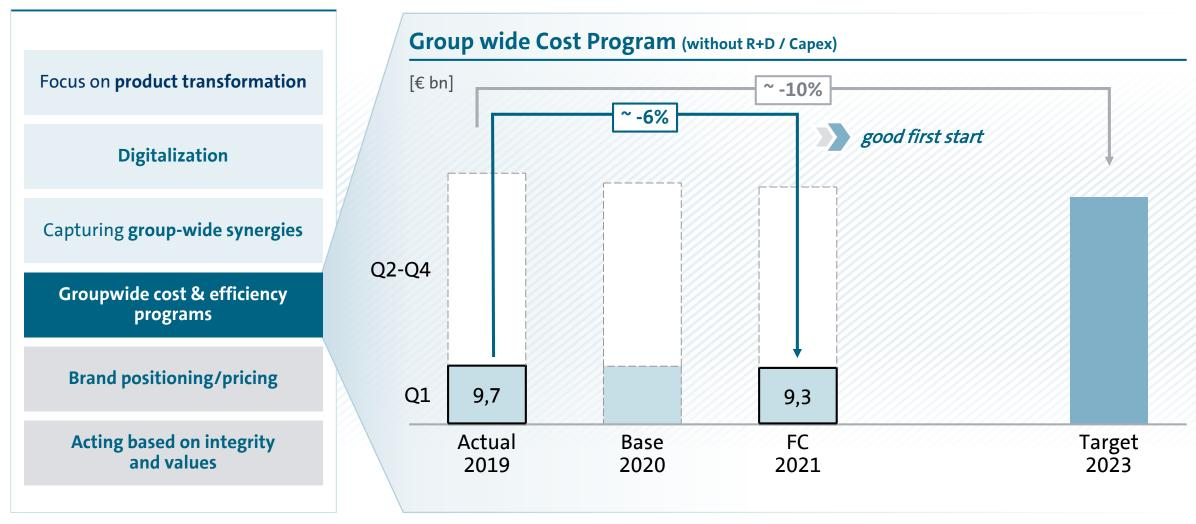
Focus on **product transformation Digitalization** Capturing group-wide synergies **Groupwide cost & efficiency** programs **Brand positioning/pricing Acting based on integrity** and values





Financing the transformation: Fixed cost program ahead of schedule, further progress in Q1 $^{1)}$

CFO Focus Areas



Step-by-step we will complement our current planning and steering of individual brand performance with focus along value drivers



SCHEMATIC

