

AKTIENGESELLSCHAFT

Leading the Transformation.

Frank Witter CFO of Volkswagen AG

US Investor Roadshow, New York, Boston, 21-22 November 2019

Disclaimer

The following presentations contain forward-looking statements and information on the business development of the Volkswagen Group. These statements may be spoken or written and can be recognized by terms such as "expects", "anticipates", "intends", "plans", "believes", "seeks", "estimates", "will" or words with similar meaning. These statements are based on assumptions, which we have made on the basis of the information available to us and which we consider to be realistic at the time of going to press. These assumptions relate in particular to the development of the economies of individual countries and markets, the regulatory framework and the development of the automotive industry. Therefore the estimates given involve a degree of risk, and the actual developments may differ from those forecast. The Volkswagen Group currently faces additional risks and uncertainty related to pending claims and investigations of Volkswagen Group members in a number of jurisdictions in connection with findings of irregularities relating to exhaust emissions from diesel engines in certain Volkswagen Group webicles. The degree to which the Volkswagen Group may be negatively affected by these ongoing claims and investigations remains uncertain.

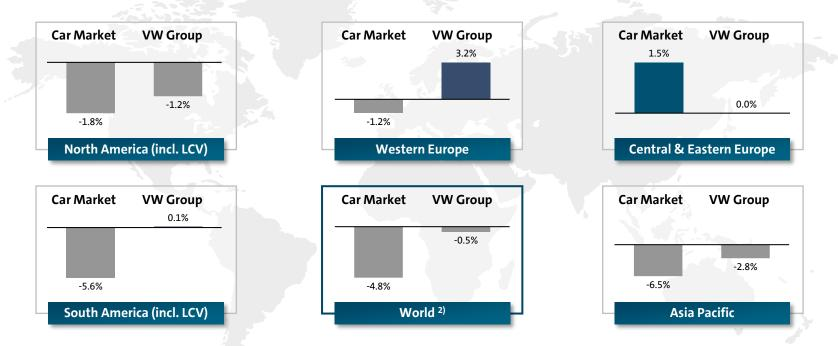
Consequently, a negative impact relating to ongoing claims or investigations, any unexpected fall in demand or economic stagnation in our key sales markets, such as in Western Europe (and especially Germany) or in the USA, Brazil or China, and trade disputes among major trading partners will have a corresponding impact on the development of our business. The same applies in the event of a significant shift in current exchange rates in particular relative to the US dollar, sterling, yen, Brazilian real, Chinese renminbi and Czech koruna.

If any of these or other risks occur, or if the assumptions underlying any of these statements prove incorrect, the actual results may significantly differ from those expressed or implied by such statements.

We do not update forward-looking statements retrospectively. Such statements are valid on the date of publication and can be superseded. This information does not constitute an offer to exchange or sell or an offer to exchange or buy any securities.

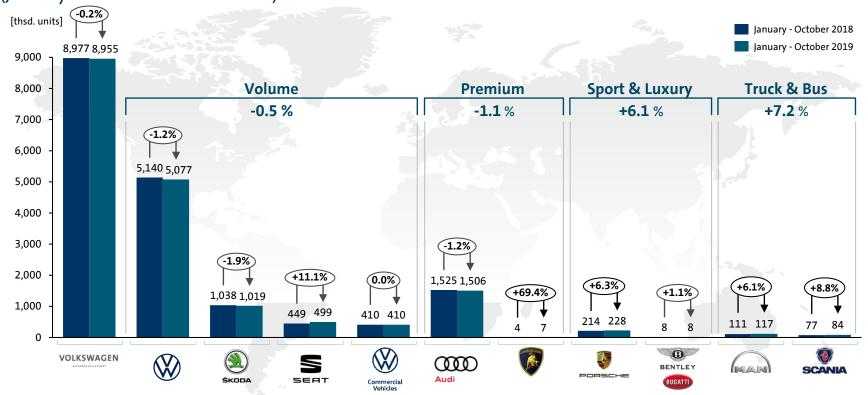
AKTIENGESELLSCHAFT

Development World Car Market vs. Volkswagen Group Car Deliveries to Customers¹⁾ (Growth y-o-y in deliveries to customers, January to October 2019 vs. 2018)



¹⁾ Volkswagen Group Passenger Cars excl. Volkswagen Commercial Vehicles²⁾ incl. LCV in North America & South America

Volkswagen Group – Deliveries to Customers by Brands¹⁾ (January to October 2019 vs. 2018)



¹⁾ Volkswagen Group excl. Ducati

AKTIENGESELLSCHAFT

Volkswagen Group – Analysis by Business Line ¹⁾

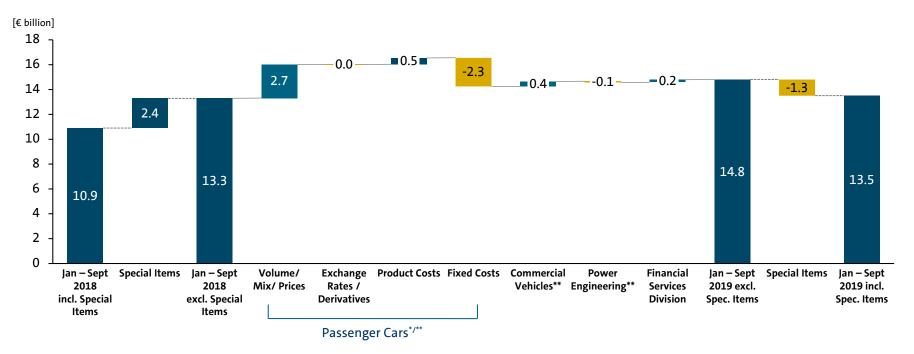
(January to September 2019 vs. 2018)

	Vehicl	Vehicle sales		Sales revenue		Operating profit	
thousand vehicles / € million	2019	2018	2019	2018	2019	2018	
Volkswagen Passenger Cars	2,754	2,753	65,447	62,508	3,152	2,330	
Audi	900	1,107	41,332	44,257	3,239	3,671	
ŠKODA	805	698	14,811	12,598	1,175	1,083	
SEAT	517	462	8,828	7,744	248	237	
Bentley	7	7	1,306	1,092	65	-137	
Porsche Automotive ²⁾	205	190	18,666	17,507	3,200	3,197	
Volkswagen Commercial Vehicles	344	337	8,756	8,572	497	628	
Scania 3)	76	69	10,427	9,337	1,209	888	
MAN Commercial Vehicles	104	98	9,175	8,599	297	222	
Power Engineering	-	-	2,873	2,489	91	142	
VW China ⁴⁾	2,815	3,021	-	-	-	-	
Other 5)	-543	-619	-22,949	-24,762	-411	-872	
Volkswagen Financial Services	-	-	27,946	24,635	2,035	1,915	
Volkswagen Group before Special Items	-	-	-	-	14,795	13,306	
Special Items	-	-	-	-	-1,257	-2,435	
Volkswagen Group	7,983	8,123	186,617	174,577	13,539	10,871	
Automotive Division ⁶⁾	7,983	8,123	157,031	148,424	11,313	8,832	
of which: Passenger Cars 7)	7,803	7,956	134,666	128,218	10,103	8,021	
of which: Commercial Vehicles 7)	180	167	19,491	17,717	1,307	857	
of which: Power Engineering	-	-	2,873	2,489	-98	-46	
Financial Services Division	-	-	29,587	26,153	2,226	2,039	

¹³ All figures shown are rounded, minor discrepancies may arise from addition of these amounts. ¹³ Porsche (Automotive and Financial Service): sales revenue 4 20,762 (9,54) million, operating profit e 13,346 (93,29) million. ¹³ Scania (Automotive and Financial Service): addition of these amounts. ¹³ Porsche (Automotive and Financial Service): sales revenue 4 20,762 (9,634) million, operating profit e 13,346 (93,29) million. ¹³ Scania (Automotive and Financial Service): addition of these amounts. ¹³ Porsche (Automotive and Financial Service): sales revenue 4 20,762 (9,634) million, operating profit e 13,346 (93,29) million. ¹³ Scania (Automotive and Financial Service): addition of the figures for the figures in the figures for the figure in the figures for the figures in the figures in the figures in the figures for the figures in the figure in the figures in the fi

Volkswagen Group – Analysis of Operating Profit¹⁾

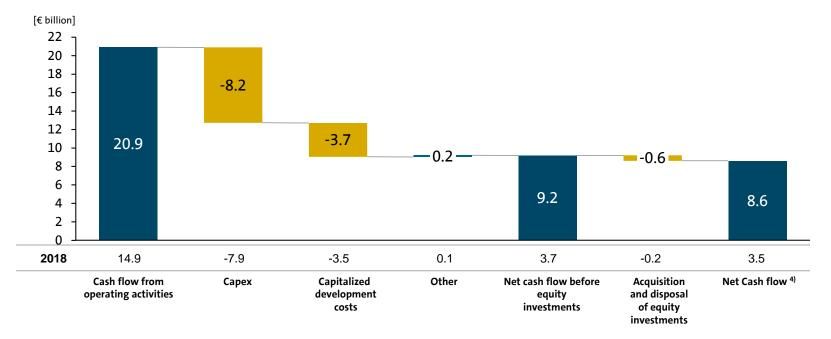
(January to September 2019 vs. 2018)





Automotive Division – Net Cash Flow Development ^{1) 2)}

(January to September 2019)



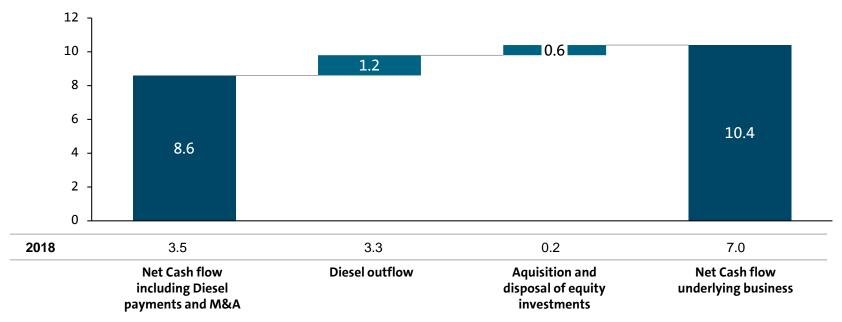
1) All figures shown are rounded, minor discrepancies may arise from addition of these amounts.²⁾ Including allocation of consolidation adjustments between Automotive and Financial Services divisions.

AKTIENGESELLSCHAFT

Automotive Division – Net Cash Flow ¹⁾

(January to September 2019)

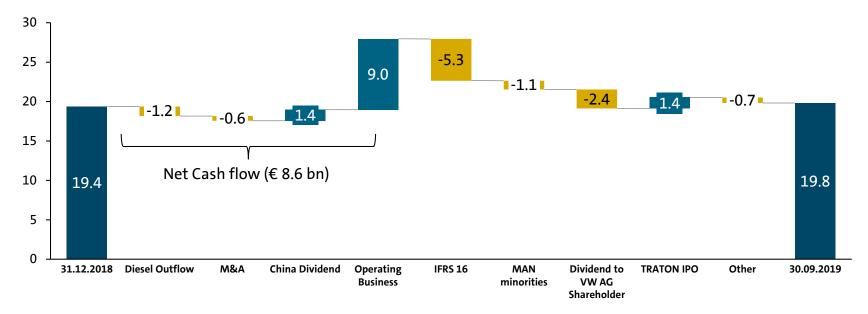
[€ billion]



AKTIENGESELLSCHAFT

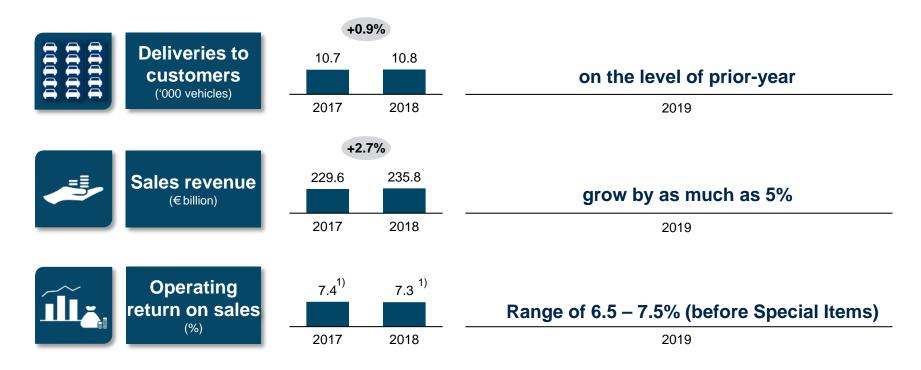
Automotive Division – Analysis of Net Liquidity ¹⁾ (January to September 2019)

[€ billion]



AKTIENGESELLSCHAFT

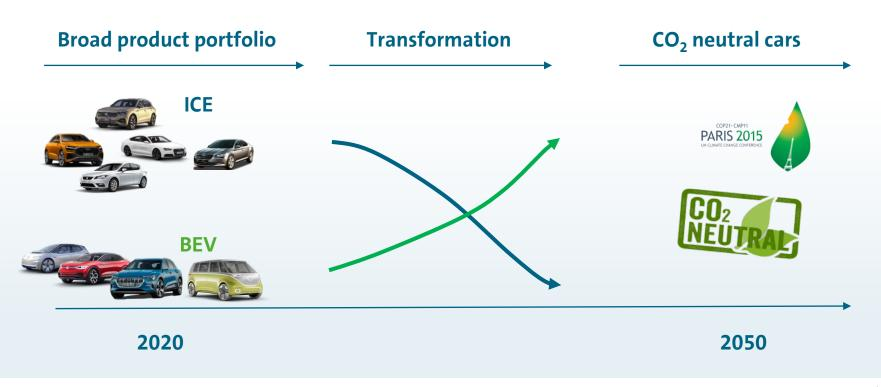
Volkswagen Group – Outlook for 2019





AKTIENGESELLSCH

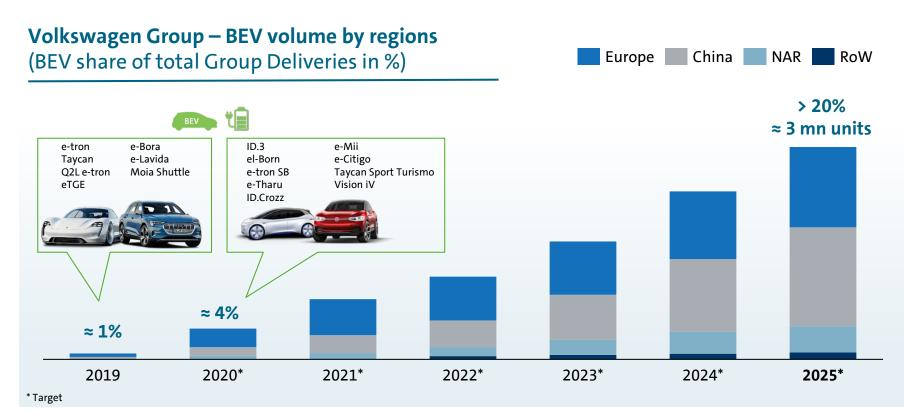
The transformation of our portfolio has started



Our worldwide SUV mix is expected to increase strongly

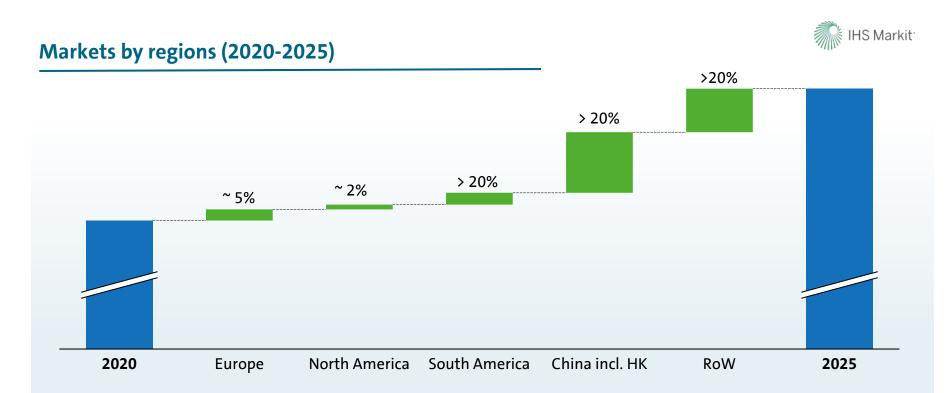


The significant increase in BEV deliveries will support CO₂ compliance



AKTIENGESELLSCHAFT

Development Global passenger car markets



AKTIENGESELLSCHAFT

Group KPI's confirmed

Key financial targets	2016 Actual	2017 Actual	2018 Actual	2019 Outlook	2020 Strategic Targets	2025 Strategic Targets
Operating return on sales Before Special Items	6.7%	7.4%	7.3%	6.5-7.5%	6.5-7.5%	7-8%
Return on investment Automotive Division <u>before</u> Special Items	13.9%	14.4%	13.1%	12-14%	12-14% ²⁾	>14% ²⁾
Capex ratio Automotive Division	6.9%	6.4%	6.6%	6.5-7%	6%	6%
R&D cost ratio Automotive Divison	7.3%	6.7%	6.8%	6.5-7%	6%	6%
Cash a) Net Cashflow ¹⁾ Automotive Division	€ 4.9 bn	€ 10.3 bn	€5.6 bn	≥ €9 bn	≥€10 bn	>€10 bn
b) Net Liquidity	€ 27.2bn	€ 22.4 bn	€ 19.4 bn	>€15 bn²)	> € 20 bn²)	~10% of Group turnover

¹⁾ Ex Diesel payments and M&A ²⁾ Including the negative IFRS 16 impact, effective from 1st January 2019.

AKTIENGESELLSCHAFT

CY 2020 - Updated						
Basis: Result 2016		2020 Updated				
		CMD March 2017	PR 66	<u>PR 67</u>	<u>PR 68</u>	
Sales revenue (€ bn)	217.3	+ > 20 %	+ > 25 % 🗸	+ > 25 % 🗸	+ ≥ 20 % 🗸	
Operating profit (€ bn) before special items	14.6	+ 25 %	+ ≥ 25 % 🗸	+ > 30 % 🗸	+ ≥ 25 % 🗸	
Profit before tax (€ bn)	14.8	+ ≥ 25 %	+ ≥ 30 % ✓	+ ≥ 40 % ✓	+ ≥ 30 % ✓	
Earnings per Pref. Share	10.3€	≥ 25 €	> 25 € 🗸	≥ 30 € 🗸	27-28€ 🧹	

VOLKSWAGEN **AKTIENGESELLSCHAFT**

Scalable Technology: The dedicated platforms (MEB/PPE) guarantee superior customer experience, scale and versatility



Long wheelbase short overhangs



Spacious interior for driver & passengers



No center tunnel









Central computing unit



Big wheels




Trunk volume ~ ICE



Rear-wheel & four-wheel drive



New Design





The ID. DNA | What makes our ID. Family special



-

New sense of space connected

Intuitive usability



Affordable | High Ranges | Fast Charging Technology | Good residual values

Smart

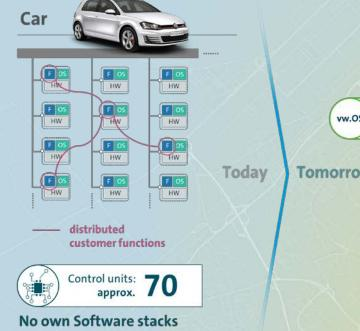


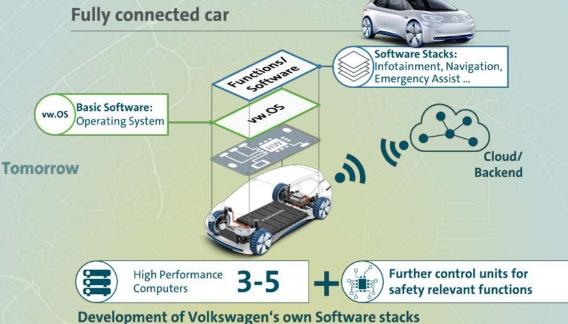
To maximize the climate impact of MEB we are open to share it to other car manufactures as well





The car becomes the most complex internet device







Expanding production of electric vehicles worldwide on a massive scale by the end of 2022





BEV challenges addressed by three key elements





Driving forward Strategy: New collaborative approach



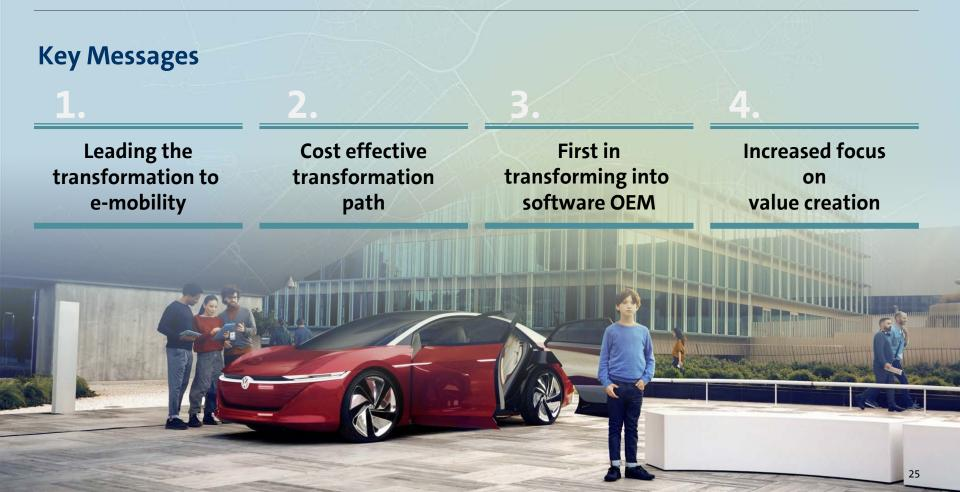
New Scale dimensions



Ford and Volkswagen extend global alliance, Volkswagen simultaneously invests in Argo Al



*Estimated



TRATON Group – New Era for TRATON with IPO

• TRATON shares began trading on the regulated market of the Frankfurt Stock Exchange (Prime Standard) and the regulated market of Nasdaq Stockholm (Large Cap Segment) in June 2019.

VOLKSWAGEN

AKTIENGESELLSCHAFT

• Significant step to create additional value for all stakeholders and drive the Global Champion strategy.



- Scale and global reach through leading brands and strategic alliance partners
- Strong platform enabling growth and positioning for best-in-class profitability

Growth



- Customer value focused product and service offering
- New product generations
- Further expansion in key geographies through smart partnerships

Profitability



- Focus on earnings growth and cash generation
- Stand alone brand performance and synergies
- Concrete path to profitability improvement

Execution

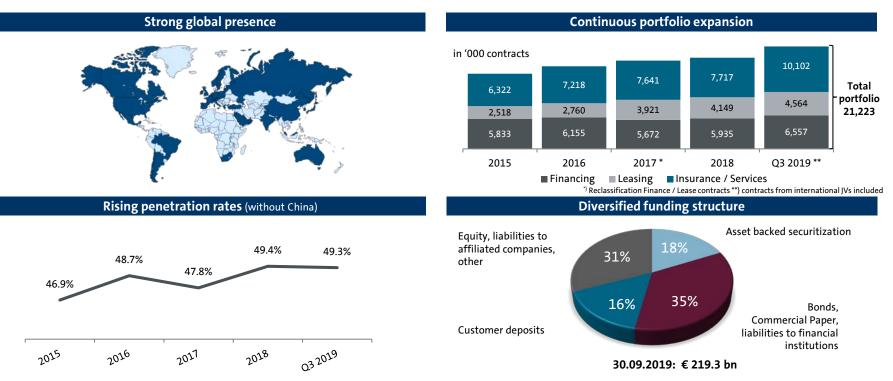
TR/\TON



 Strong team with industry-leading track record

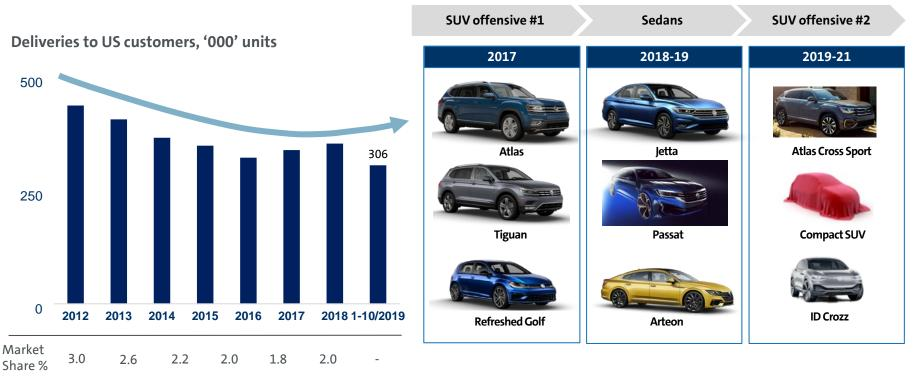


Volkswagen Financial Services ¹): global, well diversified and successful



¹⁾ Excl. activities of Scania and Porsche Holding Salzburg; incl. Financial Services of Porsche AG and MAN Financial Services.

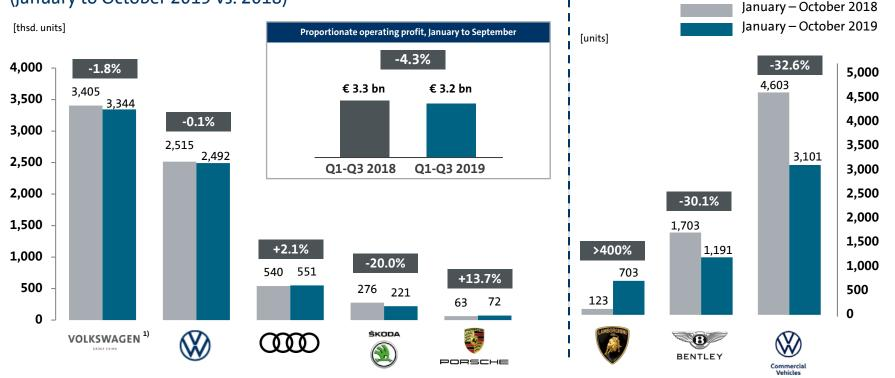
Volkswagen Brand – Pushing the Turnaround in the US with new products



AKTIENGESELLSCHAFT

Volkswagen Group China performance

(January to October 2019 vs. 2018)



¹⁾ Incl. Hong Kong, excl. Ducati. Group numbers incl. Volkswagen Commercial Vehicles, Scania and MAN.

Together4Integrity: Group-wide integrity and compliance program in full swing

Ethics and compliance is central to business strategy

RISK MANAGEMENT

Ethics and compliance risks are identified, owned, managed and mitigated

SPEAK-UP ENVIRONMENT

The organization encourages, protects and values the reporting of concerns and suspected wrongdoing

¹⁾ Group entities covered; as of 12th March, 2019.

~ 50%¹⁾ 2 4 5 INTEGRITY & COMPLIANCE

PROGRAM TOGETHER FOR INTEGRITY

CULTURE OF INTEGRITY

Leaders at all levels across the organization build and sustain a culture of integrity

RESOLUTE ACCOUNTABILITY

The organization takes action and holds itself accountable when wrongdoing occurs



Group Compliance action plan for 2019

Standards, Organization	1	Whistleblower Group Guideline					
	2	Staffing of Group Compliance					
Processes & Tools	3	Strengthening the group-wide Compliance Organization					
	4	Consistent Compliance Risk Assessment					
	5	Worldwide Anti-Money Laundering System					
	6	Risk-based revision of group guidelines					
Business partner	7	New Business partner approval process for suppliers and sales organization					
	8	Compliance in M&A transactions and post merger integration for non-controlled shareholdings					
Certification	9	Support Monitorship + implementation of Monitor Recommendations					

Investor Relations Team

We are pleased to answer your inquiries regarding Volkswagen shares and other capital market related questions.



Helen Beckermann (Wolfsburg office)

Interim Head of Group Investor Relations E-Mail: Helen.Beckermann@volkswagen.de Telephone: +49 5361 9 49015



Lennart Schmidt (China office)

Investor Relations Manager E-Mail: Lennart.Schmidt@volkswagen.com.cn Telephone: + 86 10 6531 4732



Alexander Hunger (Wolfsburg office)

Senior Investor Relations Officer

E-Mail: Alexander.Hunger@volkswagen.de Telephone: +49 5361 9 47420



Andreas Buchta (Wolfsburg office)

Senior Investor Relations Manager

E-Mail: Andreas.Buchta@volkswagen.de Telephone: + 49 5361 9 40765



Andreas Kowalczyk (Wolfsburg office) Senior Investor Relations Officer E-Mail: Andreas.Kowalczyk@volkswagen.de Telephone: +49 5361 9 23183



Monika Kowalski (Wolfsburg office)

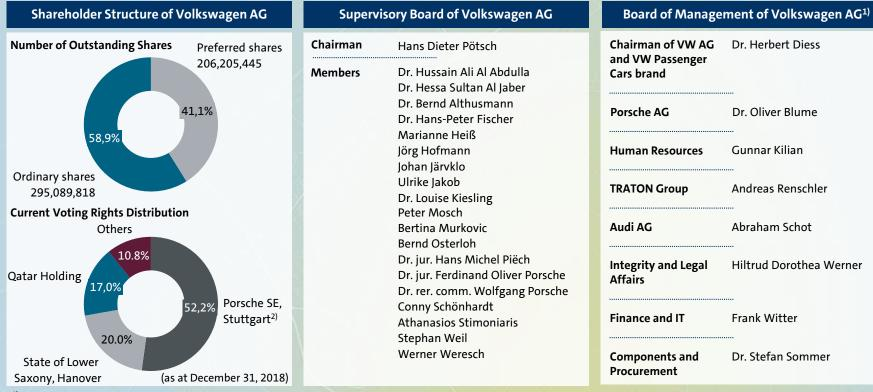
Investor Relations E-Mail: Monika.Kowalski@volkswagen.de Telephone: +49 5361 9 31106



Ulrich Hauswaldt (Wolfsburg office) Senior Investor Relations Officer E-Mail: Ulrich.Hauswaldt@volkswagen.de Telephone: +49 5361 9 42224



The Shareholder Structure, Supervisory and Management Board



VOLKSWAGEN AKTIENGESELLSCHAFT

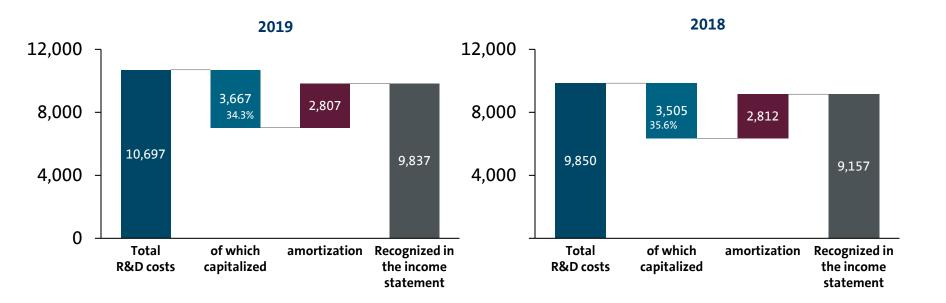
¹⁾ Each Board Member is responsible for one or more functions within the Volkswagen Group. The work of the Board of Management of Volkswagen AG is supported by the boards of the brands and regions as well as by the other group business units and holdings. ²⁾ On March 13 2019, Porsche SE announced increase in voting rights to 53.1%.

34

Automotive Division – Research and Development Costs

(January to September 2019 vs. 2018)

[€ million]



AKTIENGESELLSCHAFT

Diesel issue: Special Items & payments

€ (bn)	Diesel special items		Payments	
	Legal	7.0		
2015	Other items	9.2		
		16.2		-
2016	Mainly legal risks	6.4		~3.0
		0.4		5.0
2017	Buyback/retrofit program	2.2		
2017	Legal	1.0		
		3.2		~16.1
2018	Mainly legal risks	3.2		~5.3
2019	Mainly legal risks	1.3	Expected	~2.0
Total		30.0	Payments made until 2018	~24.6



AKTIENGESELLSCHAFT

We are speeding up the transformation and becoming the leading provider of sustainable mobility.

VOLKSWAGEN

GROUP

(6666,